

M/s. ZUARI LIMESTONE MINE (M/s. ZUARI CEMENT LTD.) Kirshna Nagar, Yerraguntla, Kadapa (Dist) - 516 311.



# ENVIRONMENTAL STATEMENT (AUDIT) FOR THE FINANCIAL YEAR 2018-19

#### **INTRODUCTION:**

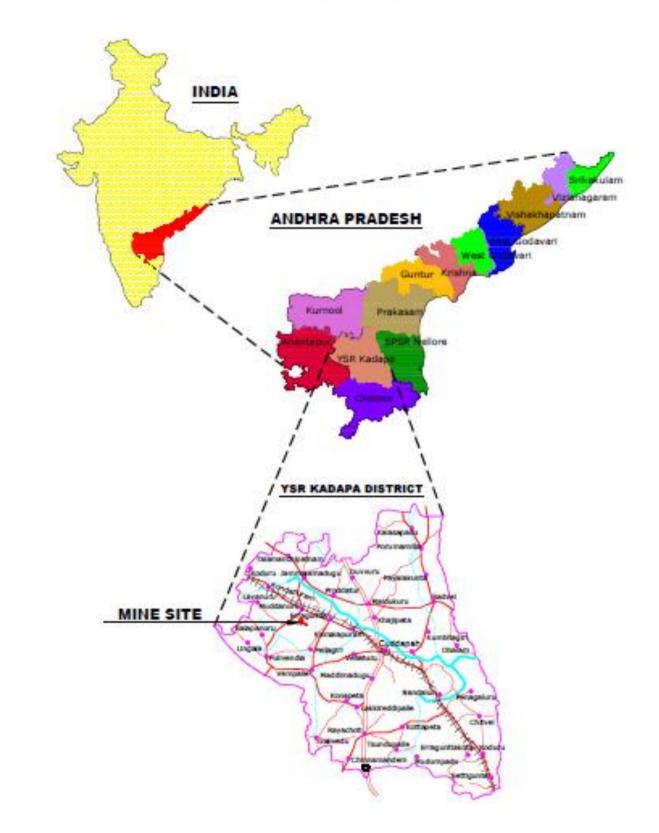
M/s. Zuari Cement Limited (ZCL) is part of Heidelberg Cement group, number 1 producer of aggregates, the number 2 in cement and number 3 in ready-mixed concrete worldwide. The Zuari Limestone mine was established in the year of 1984. Present Limestone mine capacity is - 7.0 Million Tonne/Annum. The Yerraguntla unit is An ISO 9001,ISO 14001,50001& ISO 45001certified company.

#### LOCATION:

The M/s. Zuari Limestone Mines (M/s. Zuari Cement Limited) is situated in Yerraguntla Mandal, Kadapa district of Andhra Pradesh. The area is located between Latitude 14<sup>0</sup>36'10" to 14<sup>0</sup>38'30" N and Longitude 78<sup>0</sup>31'24" to 78<sup>0</sup>33'30" E.

The nearest airport is at Kadapa, which is about 46 km away. The nearest railway station is Yerragunta, which is located on the Chennai – Mumbai broad gauge line. There is a private siding wholly owned by the cement company joining the above said line at Yerraguntla. This is solely used for transport of cement and other raw materials. The mine area is 7 km away from Yerraguntla and nearest business town is Proddatur, which is at a distance of 19 km.

### LOCATION MAP



FORM - V (See rule 14) ENVIRONMENTAL STATEMENT REPORT FOR THE FINANCIAL YEAR ENDING THE 31<sup>ST</sup> MARCH, 2019.

#### PART – A

<ul> <li>i) Name and address of the owner/ occupier of the industry operation or process.</li> </ul>	:	Shri. Sushil Kumar Tiwari Director –Technical, Flat No.103, Block-E,, Alakhnanda, Apartment, Sector-56 Gurugram, Haryana - 122011.
ii) Date of the last environmental audit report submitted	:	24.09.2019
iii) Production Capacity	:	7.0 Million Tons/Annum
iv) Year of Establishment	:	1984

#### PART – B

#### WATER AND RAW MATERIAL CONSUMPTION

Average water consumption m3/	day: 65	
	Water consumption per uni	t of product (KL/MT)
Name of Product	During the previous financial year (2017-2018)	During the current financial year (2018-2019)
Limestone	0.006	0.006

\_\_\_\_\_

ii) Raw material consumption:

Name of Rav Materials	v Name of product	Consumption of raw mat Lime Ston	• •
		During the previous financial year (2017-18)	During the current financial year (2018-19)
HSD	Lime Stone	0.41L /MT	0.42 L /MT
Explosives	Lime Stone	0.103 Kg/MT	0.101Kg/MT

PART - C POLLUTION GENERATED (Parameter as specified in the consent issued)

	(Parameter as speci		Sueu)											
Pollutants	Quantity of Pollutants Discharged (kg/day) 2017-18	Concentrations Of Pollutants in Discharges (mg/L) 2018-19	Percentage of variation from prescribed standards with reasons											
a) Waste Water: (There is no process waste water)														
operation is r at various pla	monitored by estab	lishing ambient air	eneration during mining quality sampling stations ng areas. The generated											

#### PART - D

#### HAZARDOUS WASTE

(Under Hazardous and Other Wastes (Management and Transboundary Movement) Rules, 2016)

	Total Qua	antity per Year
Hazardous wastes	During the previous financial year (2017-18)	During the current financial year (2018-19)
a) From Process i) Waste Oil	3.93MT	8.53MT
ii) Waste / residue containing oil	2.0 MT	9.28 MT
iii) Old Batteries	1.08 MT	NIL
b) From Pollution control facilities	NA	NA

#### PART - E

#### SOLID WASTES

		Total quantity	
S.No	o Solids Waste	During the previous financial year (2017-18)	During the current financial year (2018-19)
a)	From Process Black cotton soil generating in mining operation	Nil	NIL
b)	From Pollution Control Facili	ity -NA-	-NA-
c)	Quantity recycled or re-utili	zed -NA-	-NA-

#### PART - F

# Please specify the characteristics (in terms of concentration and quantum) of Hazardous as well as solid wastes and indicates disposal practice adopted for both these categories of wastes.

Hazardous waste generated in the form of used oil and old batteries. Used oil is sold to authorized waste Recyclers. Old batteries are disposed to authorized battery Recyclers.

Solid waste as black cotton soil, negligible in quantity, generated during mining operation is stored in dumps and used in greenbelt developments.

#### PART – G

#### Impact of the pollution control measures on conservation of natural resources and consequently on the cost of production.


Evaluation on this aspect is being carried. Reclamation of mined out area as development of water storage reservoirs will be done to facilitate increase in water regime after completion of mining in lease hold areas.

#### PART - H

# Additional investment for environmental protection including abatement of pollution.

The company is committed to preserve and improve the ecological balance in and around the mine area. In order to achieve this company has taken several steps to make the mine Eco-friendly.

- Plantation done@ 1900 saplings at mine lease area.
- Centralized water-sprinkling system along with a mobile water sprinkler used for haulroad sprinkling and sprinkling on muck pile.
- Oil separation pit near washing ramp for separating oil from overflow water, which is again reused for washing.
- > Concreting done at mines garage area to avoid fugitive dust emission.





WET DRILLING

MUCK PILE WETTING



WATER SPRINKLING SYSTEM ON HAUL ROAD



WATER TANKER

WATER SPRAYING AT CRUSHER

#### PART - I

# Any other particulars in respect of environment protection and abatement of pollution.

The management objective is to achieve the production without affecting the physical, chemical and biological environments of the nearby vicinity. Industry has taken lot of efforts to raise the plantation in and around the mining lease area .

Development of deep sump in mines has been taken up, so that rain water can be stored for use during summer. The same sump also helps in recharging of the underlying aquifer.

Rain harvesting is practiced and same water is being used for dust suppression. For noise pollution control, down the hole initiation system are used. Over and above greenbelt is developed along the boundary of mine area for reducing the impact of noise due to mining activity on the surrounding environment. Regular water sprinkling is done at mine face and haulage roads to suppress dust. Conservation of resources is done following approved mining plan.

#### AMBIENT AIR MONITORING RESULTS FOR THE YEAR -2018-19

Location:	Mines	Office
-----------	-------	--------

	April-18		Мау	/-18	Jun	e-18	July	/-18	Aug	j-18	Sep	-18	Oct	-18	Νον	/-18	Dec	-18	Jan	-19	Feb	o-19	Marc	ch-19
	I	II	I	II	I	II	I	II		II	I	Π	Ι	II		II	I	Π	Ι	II	-	II	I	II
<b>ΡΜ10</b> μg/m3	62	64	57	55	55	53	57	55	55	51	56	54	58	55	59	62	60	63	58	55	61	65	62	67
<b>PM2.5</b> μg/m3	30	28	28	26	26	25	28	26	26	22	27	25	29	26	30	23	32	28	30	26	32	35	33	34
<b>SO2</b> μg/m3	12.8	12.9	12.5	12.6	12.4	12.7	12.3	13.0	12.4	13.3	12.9	13.6	13.2	13.5	13.4	13	13.5	13.4	12.8	13.5	12.9	14	13.2	14.5
<b>ΝΟΧ</b> μg/m3	13.9	13.6	13.7	13.5	13.5	13.6	13.7	14.2	13.9	14.4	14.0	14.5	14.4	14.7	15	14.2	15.1	14.5	14.9	15	15.1	15.4	15.5	15.6

#### Location: Near Loading

	April-18		Мау	/-18	June	e-18	July	/-18	Aug	j-18	Sep	-18	Oct	-18	Nov	/-18	De	c-18	Jan	-19	Feb	-19	Marc	ch-19
	Ι	Ш	Ι		Ι	II	I		Ι	Π	Ι	Π	Ι	II	Ι	II	Ι		I	II	Ι	Π	I	II
<b>ΡΜ10</b> μg/m3	66	67	61	64	60	63	64	61	61	59	60	58	62	60	60	64	63	66	60	62	64	68	65	70
<b>PM2.5</b> μg/m3	27	32	29	30	27	28	32	30	30	28	29	27	30	28	31	29	29	30	32	29	35	33	34	36
<b>SO2</b> μg/m3	13.5	13	13.2	12.9	13.0	12.5	12.5	12.8	12.7	13	13	13.2	13.6	13.8	13.7	14.2	14	14.5	14.6	14.2	14.1	14.8	14.5	15.2
<b>ΝΟΧ</b> μg/m3	14.2	13.8	14.0	13.3	13.9	13.3	14	13.6	14.1	13.7	14.2	14	15.2	14.5	14.8	15.5	15	15.8	15.2	15.5	15.6	15.7	15.9	15.9

	Lo	cation	: Near	Drillin	g				n						n				-				-	
	Apr	April-18		/-18	Jun	e-18	July	/-18	Auç	<b>j-1</b> 8	Sep	<b>)-18</b>	Oct	-18	Νον	/-18	Dec	-18	Jan	-19	Feb	<b>b-19</b>	Marc	;h-19
	I	II	Ι	II	I	II	I	II	I	II	I	II	I	II	I	II	I	II	I	II	I	II	Ι	II
<b>ΡΜ10</b> μg/m3	68	65	65	60	63	59	60	57	57	55	56	56	60	61	63	65	65	67	63	63	67	66	69	68
<b>PM2.5</b> μg/m3	29	30	30	28	29	26	27	28	28	27	26	29	28	30	34	32	33	31	34	32	33	36	36	35
<b>SO2</b> μg/m3	12.4	12.9	12.8	12.5	12.6	13.0	12	12.7	13	12.8	13.4	13	14	13.4	14.6	13.8	14.2	13.7	14.9	14	15	13.9	15.4	13.8
<b>NOX</b> μg/m3	13.1	13.2	13.4	13.0	13.3	13.8	13.5	13.4	13.8	13.2	13.9	13.8	14.7	14.3	15.2	14.8	15.3	14.7	15.6	14.9	16.1	14.8	16.7	14.7

#### Location: Haul Road

	April-18		Мау	/-18	Jun	e-18	July	/-18	Auç	g-18	Sep	o-18	Oct	t-18	Nov	-18	Dec	:-18	Jan	-19	Feb	o-19	Marc	:h-19
	I	II	Ι	II	I	II	I	II	I	II	I	II	I	II										
<b>ΡΜ10</b> μg/m3	63	62	59	58	57	55	58	54	56	57	58	59	59	57	58	59	59	60	55	54	57	59	59	60
<b>PM2.5</b> μg/m3	26	29	27	25	25	23	26	25	29	26	30	24	27	26	28	28	30	29	27	27	29	29	31	30
<b>SO2</b> μg/m3	13.6	13.5	13.5	13.4	13.3	13.5	13.4	13.2	13.2	13.4	13.6	13.6	14.2	14.1	14.9	15	15	14.9	13.8	14.6	14.2	15	15.7	14.9
<b>ΝΟΧ</b> μg/m3	14.5	14.6	14.3	14.1	14.1	14.4	14.3	14.7	14.4	14.8	14.5	14.7	15.5	15.2	16.1	16	16.7	16.1	15.8	15.8	16.5	16.2	16.9	16.5

	April-18		Мау	/-18	Jun	e-18	July	/-18	Auç	g-18	Sep	<b>)-18</b>	Oct	t-18	Νον	/-18	Dec	:-18	Jan	-19	Feb	o-19	Marc	:h-19
	Ι	Π	Ι	Π	Ι	II	I	II	I	II	I	II	I	II	I		I	II	Ι	Ш	Ι	II	I	II
<b>ΡΜ10</b> μg/m3	49	48	45	46	43	45	45	47	42	46	45	48	47	49	47	49	48	50	45	45	48	50	49	52
<b>ΡΜ2.5</b> μg/m3	21	20	20	22	19	20	24	22	23	25	24	23	25	22	24	26	23	24	24	22	25	24	24	26
<b>SO2</b> μg/m3	10.8	10.6	10.5	10.3	10.3	10.6	10.8	10.9	11.5	11.3	11.7	11.2	12	11.8	11.7	11.6	11.9	11.8	12.2	12	12.8	12.2	12.3	13.0
<b>NOX</b> μg/m3	11.9	12.2	11.8	12.0	12.2	12.3	13	12.1	12.8	12.4	12.9	12.2	13.1	12.3	13.9	13	12.9	12.8	13.2	13.4	13.8	14.1	13.9	13.8

#### Location: Valasapalle

#### Location: Koduru

	Apri	il-18	Мау	-18	June	e-18	July	/-18	Aug	j-18	Sep	o-18	Oct	-18	Nov	/-18	Dec	:-18	Jan	-19	Feb	-19	Marc	h-19
	I	II	Ι	II	Ι	II	I	II		II		II	I	II	Ι	II								
<b>ΡΜ10</b> μg/m3	47	49	46	47	45	44	46	46	48	45	49	44	50	47	56	53	57	54	51	47	53	49	51	51
<b>PM2.5</b> μg/m3	23	24	22	23	21	19	22	20	21	22	23	21	26	23	28	23	27	26	25	23	26	26	28	25
<b>SO2</b> μg/m3	11.0	10.8	10.8	10.5	11.0	11.8	11.6	11.7	12	11.9	12.2	10.8	12.6	11.4	12.5	12.5	12.4	12.6	12.6	12.3	13	13	13.4	13.4
<b>ΝΟΧ</b> μg/m3	12.2	12.4	12.0	12.2	12.5	12.8	12.9	12.6	13.1	12.3	13.3	11.9	13.4	12.2	14.1	14.1	14	14.4	13.9	14.1	14.2	15.2	14.6	16.0

#### Location: Peddannapadu

	Apri	il-18	Мау	/-18	June	e-18	July	/-18	Aug	j-18	Sep	o-18	Oct	-18	Nov	/-18	Dec	:-18	Jan	-19	Feb	-19	Marc	h-19
	Ι	II	Ι	II	Ι	Π	I	II	Ι	II	I	II	Ι	II	I	Ш	Ι	Π	Ι	II	Ι		Ι	II
<b>ΡΜ10</b> μg/m3	45	47	44	42	47	40	48	43	46	47	48	45	49	50	52	54	53	57	49	50	48	53	52	54
<b>PM2.5</b> μg/m3	27	25	26	21	24	18	25	19	24	23	22	20	23	24	21	27	22	28	23	25	24	27	26	28
<b>SO2</b> μg/m3	10.7	11.1	10.2	11.4	10.9	10.0	11	10.3	11.7	10.5	11.9	10.9	12	12	12	11.3	12.6	12	11.9	11.9	12.2	12.3	12.6	13.0
<b>ΝΟΧ</b> μg/m3	12.0	12.3	11.9	12.4	11.8	11.6	12.1	11.8	12.4	12.1	12.7	12.3	12.9	13.1	13.2	12.8	13.3	12.9	12.8	12.8	13	13.4	13.7	14.1

#### Location: Tummalapalli

	Apri	il-18	Мау	/-18	Jun	e-18	July	/-18	Aug	j-18	Se	p-18	Oct	-18	Nov	/-18	Dec	:-18	Jan	-19	Feb	o-19	Marc	h-19
	Ι	П	Ι	11	Ι	II	I	II	Ι	II	I	П	Ι	II	Ι	II	I	II	Ι	II	I	Ш	Ι	П
<b>ΡΜ10</b> μg/m3	46	51	43	49	46	43	44	45	47	48	50	47	52	48	49	44	50	48	52	49	54	51	52	52
<b>PM2.5</b> μg/m3	25	24	26	25	23	21	21	23	22	24	25	22	24	25	24	25	25	27	23	24	27	25	25	24
<b>SO2</b> μg/m3	11.3	11.7	11.0	11.6	11.6	10.9	12	11	12.3	11.8	12	11.6	12.4	11.9	12.3	11.8	12.7	11.9	12.5	12.1	13.3	12.5	13.6	12.8
<b>ΝΟΧ</b> μg/m3	12.4	12.8	12.2	12.7	12.7	12.0	12.8	12.3	12.6	12.6	13	12.8	13.3	12.7	13.8	13.6	13.6	13.5	13.4	13.7	14	13.6	14.3	13.9

Location	April- 18	May- 18	June- 18	July- 18	Aug- 18	Sep- 18	Oct- 18	Nov-18	Dec-18	Jan- 19	Feb-19	March- 19
	D	D	D	D	D	D	D	D	D	D	D	D
Mines Boundary- East	68.2	69.5	68.7	67.2	66.2	65.8	62.8	63.1	67.4	66.3	64.8	62.8
Mines Boundary-West	69.3	71.4	67.4	66.3	64.1	67.3	65.1	66.4	69.1	69.6	69.4	69.1
Mines Boundary-North	72.6	72.8	70.0	69.2	67.3	69.2	68.8	69.9	69.1	70.1	68.8	67.5
Mines Boundary-South	70.8	70.9	66.2	68.4	69.7	66.1	66.0	65.6	70.2	67.8	66.9	68.3

#### AMBIENT NOISE RESULTS FOR THE YEAR -2018-19

Location	April- 18	May- 18	June- 18	July- 18	Aug-18	Sep-18	Oct- 18	Nov- 18	Dec-18	Jan- 19	Feb-19	March- 19
Location	Ν	Ν	Ν	Ν	Ν	Ν	Ν	Ν	Ν	Ν	Ν	Ν
Mines Boundary- East	59.3	60.1	59.3	58.1	54.6	59.3	58.5	59.6	54.8	52.7	53.7	54.3
Mines Boundary-West	61.4	62.3	56.8	55.4	57.3	58.4	56.7	57.1	57.3	55.4	56.1	57.0
Mines Boundary-North	58.2	59.5	54.7	57.3	58.4	57.3	60.2	61.8	54.3	51.8	53.3	52.6
Mines Boundary-South	57.5	58.1	57.0	56.8	57.3	55.9	57.1	58.3	55.3	56.1	55.2	56.4
D-DAY TIME									•			
N-NIGHT TIME												

# **Green Belt Development**



Plantation: 2018-19: Plant - 7028Nos & Mines: 2850 NOs



Environmental Statement for the year 2018-19 Zuari Limestone mines, Yerraguntla, Kadapa-A.P

Rain water harvesting: Achieved 4.27 times water positive during 2018





Environmental Statement for the year 2018-19 Zuari Limestone mines, Yerraguntla, Kadapa-A.P





Environmental Statement for the year 2018-19 Zuari Limestone mines, Yerraguntla, Kadapa-A.P

#### ZCL has taken following initiations under Swachh Bharat' Mission

- Awareness and cleaning and painting programme of bus stations &railway stations
- Collecting municipal waste from nearby villages /municipalities and used as alternative fuel.
- Creating awareness SMART Village /SMAT CITY concept.




#### **Bus stand Cleaning**

Yerraguntla Railway station cleaning



As a part of Swachh Bharath mission (Swachh Kadapa), ZCL yerraguntla had taken initiation to collect and use Kadapa municipal waste as alternative fuel.





Environmental Statement for the year 2018-19

Zuari Limestone mines, Yerraguntla, Kadapa-A.P

#### ZCL developed procedure for handling of waste (i.e., both Hazardous and Non Hazardous).



#### Waste bins and awareness



#### SUSTAINABLE DEVELOPMENT ACTIVITIES FOR THE YEAR 2018-19

#### **Celebrated World Environment Day**





#### Ragoli programme on Environment protection



#### Oath Plastic waste reduction

Environmental Statement for the year 2018-19

#### Media Coverage

Zuari Limestone mines, Yerraguntla, Kadapa-A.P

## Awards


Environment award "Greenco Gold rating Award" From CII



#### Excellent Energy Efficient Plant from CII



**MEMC Week Award** 





## CSR

#### 1. **Promotion of Education:**

Support to local village schools by way of donating books and furniture on need basis Merit scholarships to Engg. and MBBS students.Providing Quality education to employees children and near by village children through DAV institution school in colony.

#### 2. Health and Medical Support:

Includes organizing Super specialty Health camps at Health for employees and villagers and medical camps in 4 villages, General Health check up and distribution of medicines to the local villagers from Zuari Cement Health Center.

#### 3. Rural Development & Village Infrastructure:

Providing Drinking water through RO plants. Providing public toilets, drainage facilities, dust bins and village internal CC / Gravel roads and street lights.

#### 4. Skill development and Self employment programs:

Organizing skill development training for women from the villages in the areas of Tailoring and screen printing. Agarbatti manufacturing making them self empowered.

#### CSR: 'Prazna'- Skill Development programs:

Since last couple of years skill development programs to the local village women as a part of women empowerment program, the women were given training in the arrears of tailoring, screen printing, agarbatti making. The produced made by these women where displayed on specially organised function in colony as well as corporate office, Bangalore.

#### **EDUCATION PROGRAMME**

#### School Support programme

To provide quality education is our major area of focus and concern area at Yerraguntla unit. Through our company school more than 600 students of surrounding villages are getting quality education from pre-primary till 10<sup>th</sup> std.

Through our institution, we are not only providing quality education but also providing positive enviornement for all round development of each students. Every year through our institution we are trying to develop topper students.



N. BHARGAVI



D. PRANAVI



S. SANUBAR



K VYSHNAVI



P. ARUN KUMAR REDDY

#### **HEALTH PROGRAMME**

#### 1. Rural Health Camps

Under our Health programme, our Health Centre is contributing to serve the society at large. All the nearby villages are regularly getting benefitted from our Health Centre. Apart from this we regularly organize Rural Health camps.

Our Company doctor and nurses are available round the clock at the Health Centre for medical check-up, consultation. Free medicines are provided to villagers. These Health Centre are directly beneficial for the villagers particularly expecting mothers, children, rural girls and old age person.

Through our hospital all the medicines are providing free of cost to nearby community members.





#### 2. Mega Multi-speciality Health camps

Environmental Statement for the year 2018-19

Mega Health check-up & consultation camp are regularly being organized for the nearby villages. In the Mega Health camp various multi-speciality doctors from Well known Hospitals from Hyderabad have provided their services to the villagers in the areas of Opthalmology-Eye Camps, Orthopeadic and Heart Speciality

The free health check-up, consultation & free medicines services are provided through this camp.

#### 3.Health Awareness to School Children:

Our Company doctor is also regularly giving Health Awareness training programmes for the school children ranging from seasonal health issues and various age related health issues.

#### LIVELIHOOD PROGRAMME

#### 1. Skill Development Training to rural women & girls

Under Skill India Campaign, a model training centre is developed near our unit. Our aim is to provide an opportunity to rural women & girls to enhance their skill through various skill development trainings.

We are continuously providing quality environment to rural women & girls for getting knowledge upgradation & develop own skills.

Through skill development training programmes, now rural women & girls are able to generate income through small sewing & stitching works at village level. The quality computer training facility is also being provided through this centre.

Through various skill training agencies the quality training programmes were organized through the whole year.

- Household Cleaning Items: Batch Size : 16 Persons Period : 15 Days Trainer : Trainer from NIRD Associated Centre, Jammalamadugu
   Training on making of Women Sanitary napkins:
  - Batch Size : 16 Persons Period : 15 Days Trainer : Naari Women Wellness Organization, Hyderabad
- Training on Candles making: Batch Size : 16 Persons Period : 15 Days Trainer : from NIRD, Jammalamadugu Environmental Statement for the year 2018-19







#### **INFRASTRUCTURE DEVELOPMENT**

#### Laying of CC Road: 150 meters in villages

Detail & Photo of work



#### SOCIAL ENGAGEMENT

#### ACTIVITIES: -

#### 1. Distribution of Buttermilk at Yerraguntla bus stand -

During summer season it is one of the unique practices we have implemented every year with the support of our Ladies club under CSR.

At the nearby town of Yerraguntla at the bus station for 40 days we provided butter milk for all the passengers to beat the summer heat.

It gives nutrition & water supplement also during summer which helps many people every year.



#### Painting for 53 oil drums to ygl ps fr road safety

Safety is our prime concern as our other company values. To create awareness & enhance road safety practices we have provided 53 oil drums to Yerraguntla PS for road safety.



#### MEDIA CLIPPINGS

# మహిళల అజువృద్ది కొసమే 'ప్రజ్ఞ'



పంపిణీ కార్యక్రమాన్ని ప్రారంధిస్తున్న తివాలి

ఎర్రగుంట్ల : జావారి సిమెంట్ పరిశ్రమ చుట్లు బాధ్యత ఇప్పామన్నారు. సుమారు 50 మంది హహి పక్కల గ్రామాల్లోని మహిళల అభివృద్ధి కోసమే ప్రజ్ఞ డైరెక్టర్ ఎస్కె తివారి అన్నారు. ఈ సందర్భంగా మంలో జువారి టెక్నికల్ (పై సిడెంట్ సుందరం, అయన మాట్రాడుతూ సీఎస్ఆర్ నిధులతో మహిళ ప్రాంట్ హెడ్ ముర్గోవసాదొరెడ్డి, జీఎంహెచ్ఆర్ లు అభ్యున్నతి కోసం అనేక సేవా కార్యక్రమాలను - ఉమేష్ శిక్షకురాలు లక్ష్మీ, పాల్గొన్నారు.

ನಾತ್ರ sakshi.com/c/37542373

నిర్వహిస్తున్నట్లు అయన అన్నారు. మంగశవారం జవారి సిమెంట్ కర్మాగారం కాలనీలో మహిళలకు కుటు మిషనను పంపిణీ చేశారు. సీఎస్ఆర్ నిధుల తోమహిళంకు ఉచితంగా కుట్ల మిషన్లో శిక్షణ కార్యక్రమం నిర్వహిందామన్నారు. మహిళలు స్వశక్తి తో ఉపాధి పొందడానికి ఈ శిక్షణ ఎంతో ఉపయోగ కరమన్నారు. శిక్షణ పాందిన మహిళలకు వారి ఉపా ది కోసం మహిళా కార్మికుల యూనిపామ్ కుట్టే శలకు రెండు నెలలు శిక్షణ ఇర్చారు. అనంతరం అనే కార్యక్రమం నిర్వహిస్తున్నట్లు జావారి టెక్నికల్ ఉదితంగా కుట్ట మిషన్లు పంపిణీ రేశారు. కా ర్యక్ర

#### మహిళలకు ఉచితంగా కుట్లు శిక్షణ



కుట్టమిషన్ శిక్షణ కేంద్రసంలోని మహిళలతో జావారి పైరక్టర్ తివారి

ఎద్రగుంట్ర మార్చి 12. ఎద్రగుంట్ల మందలం లోగి అవారి సిమెంటు కొల్లాగారం చుట్టువ కృం గ్రామాం మహిళలకు సీఎస్ఆకలో బాగంగా ఉదిత కుట్టుమువే శక్తణ కేంద్రాన్ని అవార వైదర్ధర్ ఎస్కితవారి, టెక్నికల్ (పెసి డెంట్ నుందరం మంగళవారం పోరంభిం డారు. సిఎస్ఆర్ నిడులతో సుమారు 50మంది మహిళలకు కుట్కశిక్షణ జస్సన్నామని శిక్షణ పూర్తికాగానే వారికి ఉదితంగా మిషన్కూడా పంపణితేస్రామన్నారు. ఈసందర్భంగా తివారి,

మందరం మాట్లదుతా arc+0 cd7 మాన్యం ప్రజ్ఞ కార్యక్రమంలో జాగంగా అనేక కార్యక్రమాలు చేపడుతున్నట్లు తెలిపారు. కార్యకమాలు చేపడుతున్నట్ల తెరిపారు. కుట్టమిషన్లో శిక్షణ పొందిన మహిళలకు కార్మిమలు, స్కూల్ విద్యార్శల యానిపాంలు పట్టి అవకాశం కల్పెస్తామన్నారు. ఈవిధంగా జీవోనేపాది కలుగుతుందన్నారు. ఈకార్యక మంలో ప్రాంక్ హెచ్ మురళ్లిస్పోద్**రిడ్డి, జీఎం** హెచ్ఆర్ ఉమేష్, శిక్షకురాలు లక్ష్మి, ఉద్యోసలు 50,000

පංධික්රීම Wed, 13 March 2019 https://epaper.andhrajyothy.com/c/17542654

#### మజ్జగ చలివేంద్రం ప్రారంభం

ప్రాద్యజూరు, మే 2 యుర్లగుంట్ల మండలంలోని జారారి సిమెంట్ పరిశమ లేడీస్ క్రట్ అధ్వర్యంలో పట్ట ఇంలోని ఆర్టీస్ బస్తాందులో ఉదిత మజ్రగ కేందం ప్రాంట్ హెద్ ముర్బోపసాద్రెడ్డి ప్రారంభింకారు. ఈ సంద ర్పంగా అయన మాట్రా దుతూ జాధారి సిమెంట్ సీఎ స్ఆర్ నిధులతో గత రెందు సంవత్సరాల నుండి ఆర్టీసీ జస్మాండు మజ్జిగ చరిచేం రావు సామాజిక బాధ్యతలో భాగంగా నిర్వహిస్తున్నామ న్నారు. ఈ కార్యకమంలో జావారీ ఆర్టీసీ సిబ్బంది తదిత రులు పాల్గొన్నారు.



మజ్జిగ చరివేంద్రాష్త్రి ప్రారంధిస్తున్న దృశ్యం

#### 



ఎరగుంట, మే26 జావారి సిమెంటు కర్రా గారం ఆద్వర్యంలో ఆదివారం ఉచిత పైద్యశిచ్ రాన్ని ఏర్పాటు చేశారు. ప్రాంటు హెడ్ మురళీ డ్రసాద్**రెడ్డి ఈ శివిరా**న్న్ ప్రారంభించారు. హైదరాబాదు ననొపైనకు చెందిన వైద్యులు డాక్టర్ విజయకుమారొరెడి, డాక్టర్ ఉమేష్ జావారి వైద్యులు నరసింహారెడ్డి, శ్రీవాణి రోగు లకు ఉచితంగా వైద్యాన్ని అందించారు. 126మంది చికిత్పలతోపాటు బీపీ, మగర్, ఈసీజీ, బ్లడ్షుగర్ పరీక్షలు నిర్వహించి మం దులను కూడా అందించారు.

ాంప్ సాంస్ ఆంధ్రజ్యుతి https://epaper.andhr.

#### ස්ඪම බීත් සීසරං



వైద్య పరీక్షలు చేస్తున్న వైద్యులు

ఎర్రగుంట్ల : మండల పరిధిలోని వై.కోడూరు లో జువారి సిమెంట్ కర్మాగారం ఆధ్వర్యంలో మంగళవారం ఉచిత వైద్య శిబిరం నిర్వ హించినట్లు వైద్యులు నరసింహారెడ్డి, శ్రీవాణి లు తెలిపారు. ఈ సందర్భంగా 137 మందికి వైద్య పరీక్షలు నిర్వహించి ఉచితంగా మందు లు అందజేశారు.

Wed, 29 May 2019 https://epaper.sakshi.com/c/39

#### CSR Expenditure 2018-19:

S. No.	Name of CSR Activities	Sub Location	Category	Sub Category	Total 2018-19
1	Operating Zuari Cement DAV School	Peddanapadu, Kodur, Thummalapalli, Valasapalli	Education	Providing quality School education to the nearby village children	6,457
2	CSR - Top 5 Scorers 10th Class 10/10 Grade Ygl	Valasapan		Award to the top 5 scorers in 10th class	25
3	Conducting Village Medical Camps in nearby 4 villages & Free Medicine Distribution	Peddanapadu, Thummalapalli, Kodur and Valasapalli		Village Medical camps	74
4	Super Speciality Medical Camps for Employees, Contract Workmen & Nearby Villagers	Krishna Nagar	Health	Super Speciality medical camps	250
5	Free Medicine Distribution through Health Centre	Health Centre	-	Distribution of Medicines	460
6	Laying of CC Road: 150 meters	Peddanapadu			196
7	Laying of CC Road: 150 meters	Kodur	-		199
8	Laying of CC Road: 150 meters	Thummalapalli	-		219
9	Laying of CC Road: 150 meters	Valasapalli	Rural Development	Infrastructure development	199
10	1HP MOTOR PUMP FOR KODUR VILLAGE RO PLANT	Kodur			7
11	Distribution of Butter Milk at Yerraguntla bus stand	Yerraguntla			130
12	Painting for 53 oil drums to ygl ps fr road safety	Yerraguntla	-		11

13	School building work csr- sri bhagavan dayanidhi	Yerraguntla			300
14	Contribute to ladies club to donate social service	Yerraguntla	-		15
15	Household Cleaning Items: Batch Size : 16 Persons Period : 15 Days Trainer : Trainer from NIRD Associated Centre, Jammalamadugu	Peddanapadu, Thummalapalli, Kodur and Valasapalli			6
16	Training on making of Women Sanitary napkins: Batch Size : 16 Persons Period : 15 Days Trainer : Naari Women Wellness Organization, Hyderabad	Peddanapadu, Thummalapalli, Kodur and Valasapalli			288
17	Training on Candles making: Batch Size : 16 Persons Period : 15 Days Trainer : from NIRD, Jammalamadugu	Peddanapadu, Thummalapalli, Kodur and Valasapalli	- Skill Development	Self-employment Programs	11
18	Training on Tailoring and Distribution of stitching machines Batch Size : 50 women Period : 2 Months Trainer : Mrs Laxmi, Tailor from Yerraguntla	Peddanapadu, Thummalapalli, Kodur and Valasapalli			3
19	Contribution to District Administration for Legal Awareness campaign	Kadapa			500
	Total in KINR				8,847